







Housing & Urban Liveability in Australia





Asia-Pacific Conference on Measuring Well-Being and Fostering the Progress of Societies

Tokyo

Monday, December 5, 2011

A/Prof Geoff Woolcock / g.woolcock@griffith.edu.au











Household	Affordability measure	How much can be spent on housing?
Household A: gross income \$40,000 per annum	Ratio method: 30% of income	\$12,000 (30% of \$40,000)
Household B: gross income \$40,000 per annum	Residual method: How much is available if budget standard is, say, \$30,000?	\$10,000 (\$40,000 less \$30,000)











Table 2: LCBS and MCBS for selected household types, 2010						
Household type		LCBS 2010 composite index	MCBS 2010 composite index			
Single	Under 65	\$275	\$392			
	65 and over	\$272	\$377			
Couple	Under 65	\$416	\$603			
	65 and over	\$400	\$548			
Couple with children	1	\$555	\$805			
	2	\$655	\$975			
	3	\$747	\$1,233			
Sole parent	1	\$348	\$565			

Source: Original budget standard data; Saunders et al. (1998); indexed by composite of ABS CPI and per capita household disposable income.

\$771

\$467

LCBS = Low Cost Budgetary Standard
MCBS = Modest Cost Budgetary Standard











Table 4: Households with an affordability problem: LCBS, MCBS and 30 per cent benchmark method

	Below LCBS	Below MCBS	Paying more than 30% of disposable income on housing	Paying more than 30% of gross income on housing
All households	14.1%	30.7%	21.0%	15.8%
Lowest 40% (of equivalised disposable income)	33.6%	69.6%	23.9%	23.3%
All households, private renters	17.0%	32.8%	31.9%	27.0%
All households, private renters lowest 40%	47.7%	85.2%	61.7%	60.2%
		•	•	

Source: ABS Income and Housing Survey 2007-08 unit record files.

LCBS = Low Cost Budgetary Standard
MCBS = Modest Cost Budgetary Standard

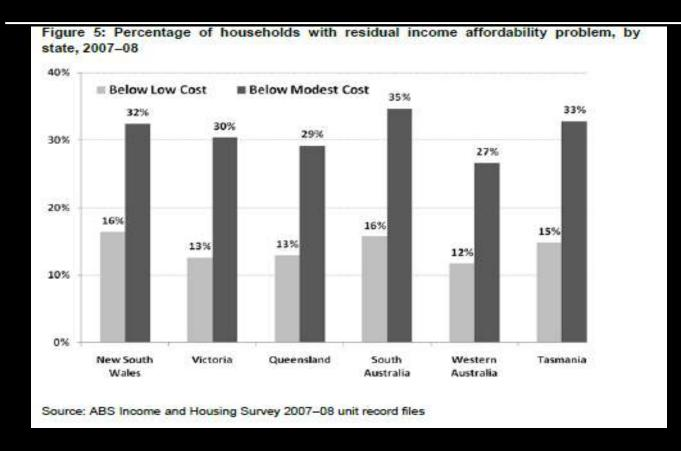












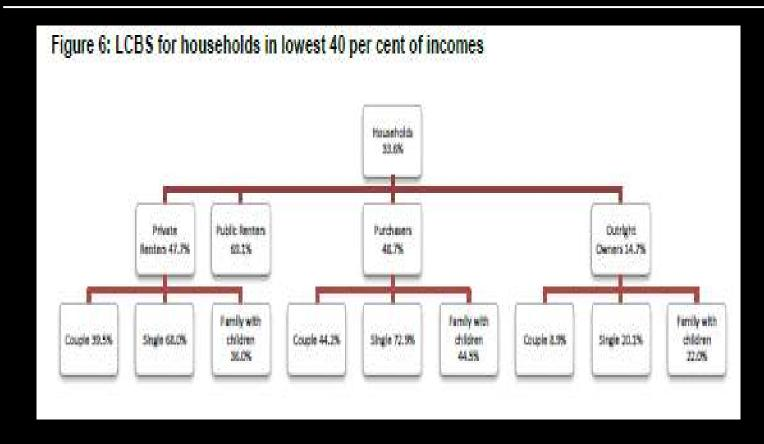














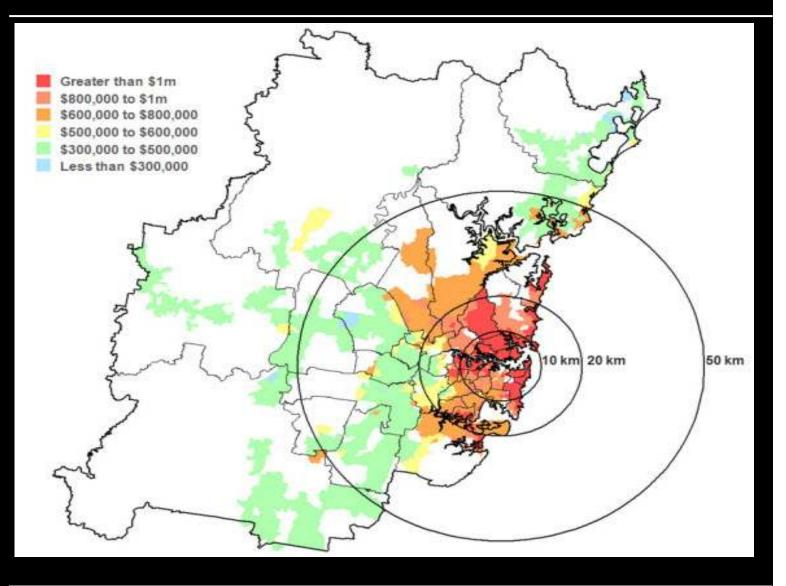








Sydney Housing Values





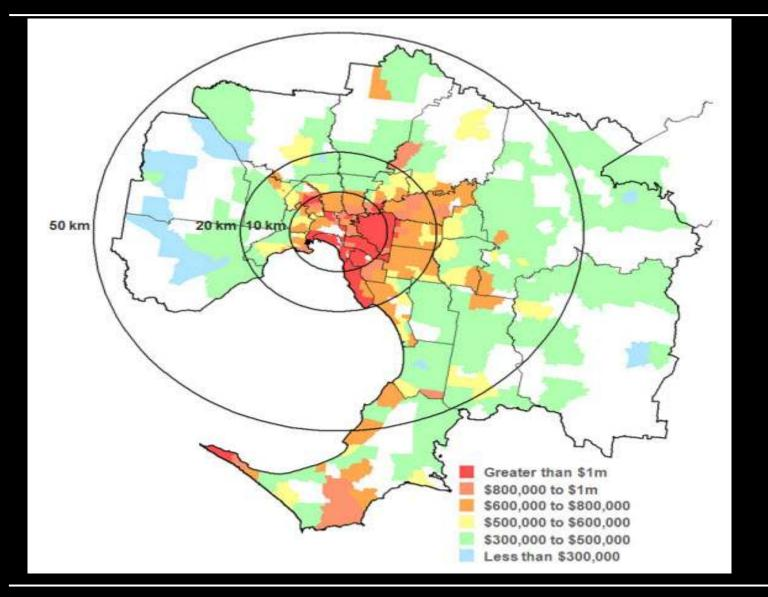








Melbourne Housing Values













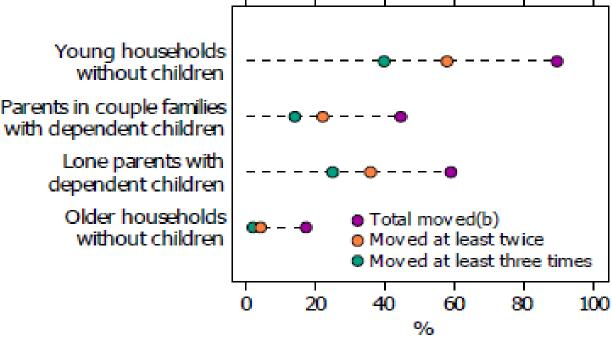
Mobility

Mobility in the last five years(a), by selected life course groups — 2007-08

Young households without children Parents in couple families

> Lone parents with dependent children

Older households without children



- (a) People aged 15 years and over.
- (b) Includes people who moved in the last five years but didn't know how many times they had moved.

Source: ABS 2007-08 Survey of Income and Housing



Disappearing Australian Backyards









