Exploring relations between Governance, Trust and Well-being

Using recent Gallup WorldPoll data Robert Manchin Gallup Europe

> Asia-Pacific Conference on Measuring Well-Being and Fostering the Progress of Societies 5-6 December 2011, Tokyo, Japan

Gallup World Poll

- National representative random samples in all Asian countries
- In 2012, N=4000 in countries with over 25 million population, except in China and India with N=10,000+
- DATA in this presentation for charts and scatterplots use the info for the most recent wave (2010 or 2011)
- All regression analysis is for just one wave 2009 or 2010 (the waves were selected so that a maximum amount of info was available).
- for Methodological Details pls email (info on the last slide)

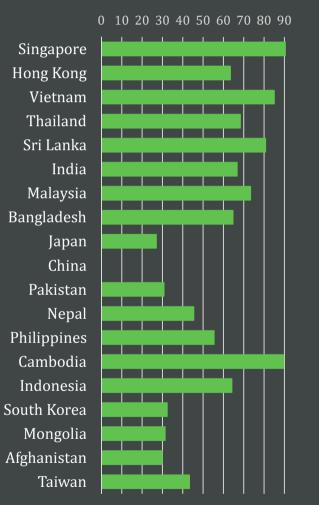
Trust in core governance institutions

%reporting trust

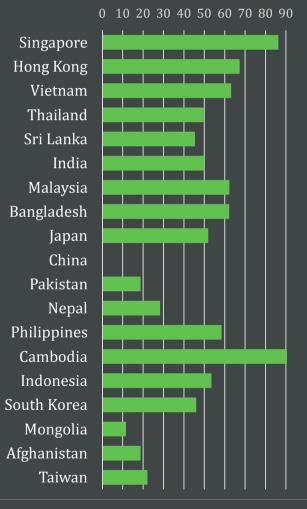
Judicial system/courts



National government



Fairness of elections



Source: Gallup World Poll, 2010-11

The trust in government – is higher in Asia

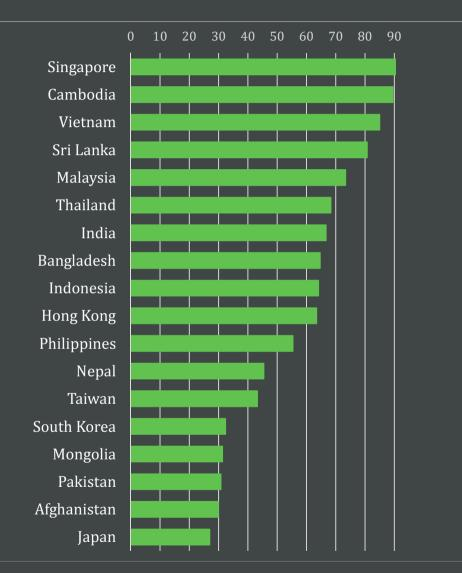
Asia vs. OECD countries

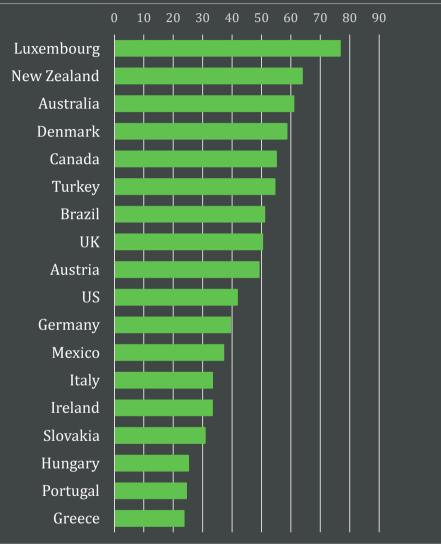


Source: Gallup World Poll, 2009-2010

Trust (confidence) in government

Asia vs. OECD countries





Source: Gallup World Poll, 2009-2010

Trust in government – trends (2006-2011)

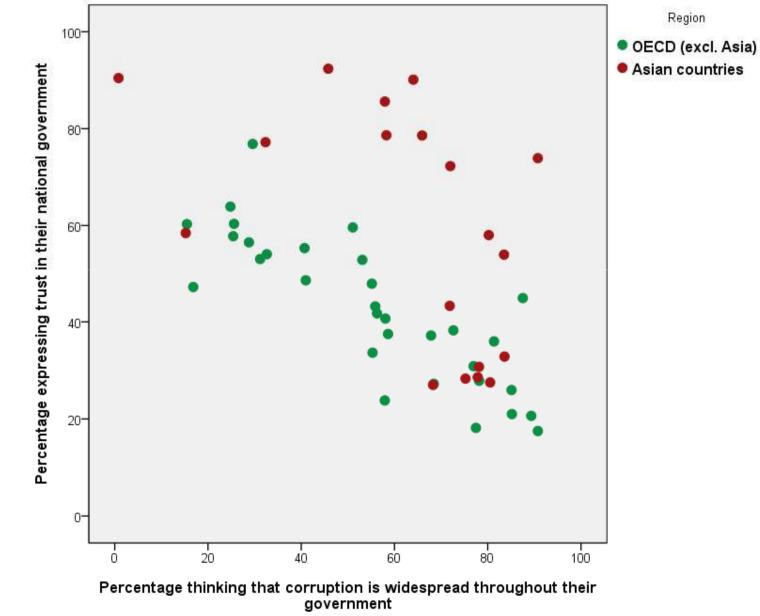
National government

	2006	2007	2008	2009	2010	2011
Singapore	91	93	90	97	91	-
Vietnam	86	91	87	86	85	77
Hong Kong	66	-	68	62	64	59
Japan	35	24	22	25	27	-

Patterns are fairly consistent (2006-2011)

National government		F	inancial in			
	2006	2007	2008	2009	2010	2011
Singapore	91	93	90	97	91	-
	81	93	79	79	86	-
Vietnam	86	91	87	86	85	77
	74	63	71	67	70	71
Hong Kong	66	-	68	62	64	59
	86	-	67	75	73	80
Japan	35	24	22	25	27	-
	53	60	57	57	66	-

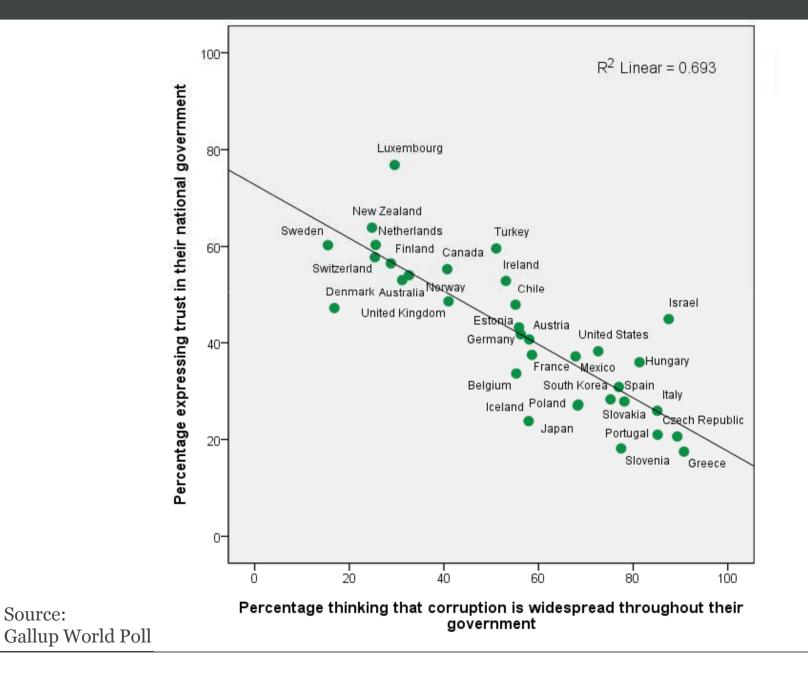
Governance: is trust and perceived corruption in government related?



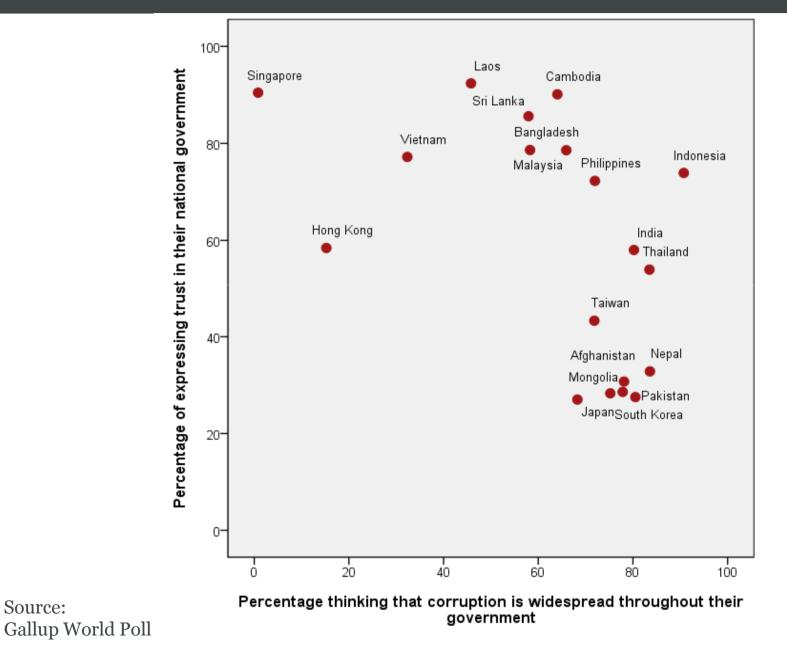
Source: Gallup World Poll

Clear linear relation in OECD countries

Source:

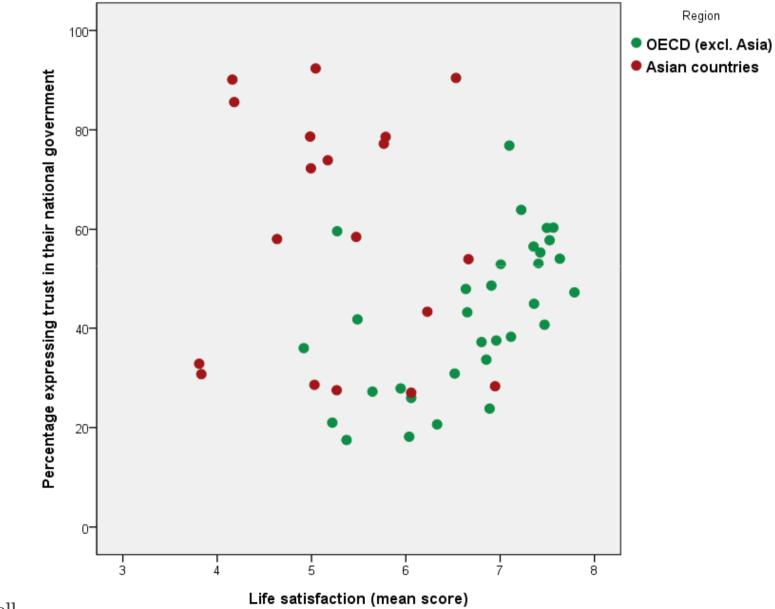


Relation is less linear in Asian countries (measurement issues?)



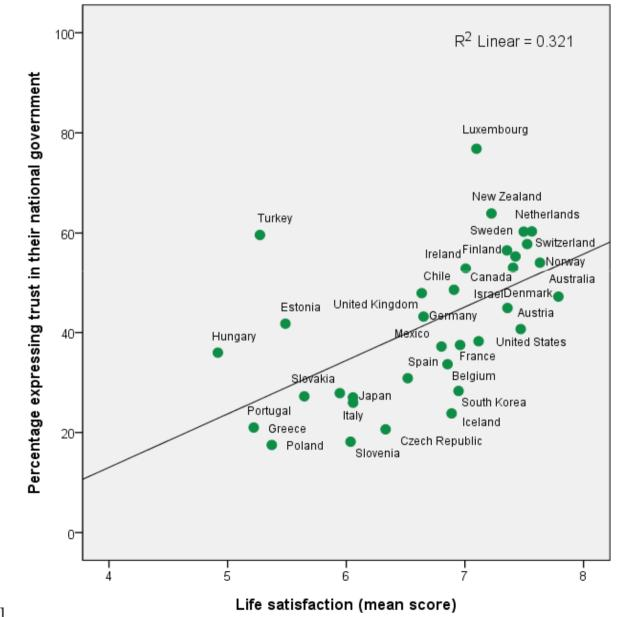
Source:

trust in government is related to wellbeing in OECD but no relation forAsian countries?



Source: Gallup World Poll

Trust and wellbeing: OECD countries

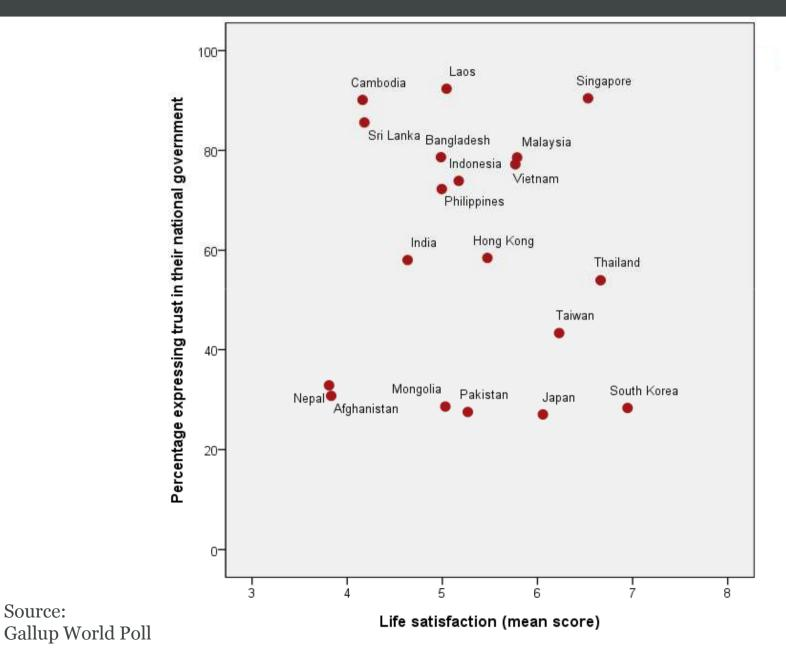


Source: Gallup World Poll

12

Trust and wellbeing: Asian countries

Source:



13

Governance performance indicators

Institutional approach



Cultural approach

Trust is **endogenous**

Perceptions about performance of political institutions

Variables:

- Leaders' job performance
- Level of corruption in government
- Government's fight against corruption

Trust is exogenous

Cultural values and beliefs can independently affect perceptions about institutions

Variables:

- Interpersonal trust/social capital
- Level of wellbeing (material and overall life evaluation)
- Freedom to choose what to do with your life

Explaining political trust in six Asian countries

	Pooled sa trust vs. n (odds rati n=5501	o trust	Hong Kong	Singapore	Taiwan	South Korea	Japan	Vietnam
Economy getting better	1.41	***	+	С	С			
Approve job performance leadership	3.94	***	+	+	+	+	+	+
Corruption is widespread in government	.59	**			-	-	-	
Government doing a good job to fight corruption	2.91	***	+	+	+		+	+
"Thriving" (Cantril ladder)	1.05	ns					+	
Freedom to choose what to do with life	2.86	***		+	+	+		+
Living comfortably on present income	1.16	*						
Interpersonal trust (most people can be trusted)	1.12	ns						+
Can count on the help of relatives/friends	1.07	ns						
		$R^2 =$.27	.24	.27	.38	.33	.29

GALLUP POLL

Political trust = expressing trust in government, courts and elections GEE estimation (country fixed effects no shown, robust standard errors) Demographic variables included (not sign.): gender, age, education and residence

Translating the parameters...

GALLUP POLL

	Pooled sample						
	6 country average trust 36%	Hong Kong	Singapore	Taiwan	South Korea	Japan	Vietnam
Economy getting better	44% (+8)	+	С	С			
Approve job performance leadership	69% (+33)	+	+	+	+	+	+
Corruption is widespread in government	25% (-11)			-	-	-	
Government doing a good job to fight corruption	62% (+26)	+	+	+		+	+
"Thriving" (Cantril ladder)	37% (+1)					+	
Freedom to choose what to do with life	62% (+26)		+	+	+		+
Living comfortably on present income	39% (+3)						
Interpersonal trust (most people can be trusted)	38% (+2)		-				+
Can count on the help of relatives/friends	38% (+2)						
	$R^2 =$.27	.24	.27	.38	.33	.29

Political trust = expressing trust in government, courts and elections

GEE estimation (country fixed effects no shown, robust standard errors) Demographic variables included (not sign.): gender, age, education and residence

Thank you!

A demo of the World Poll View is available on: <u>http://www.gallup.com/se/126848/WorldView.aspx</u>

Regional Research Director: <u>Rajesh_Srinivasan@gallup.com</u>

More information on the presentation? <u>robert_manchin@gallup-europe.be</u>

